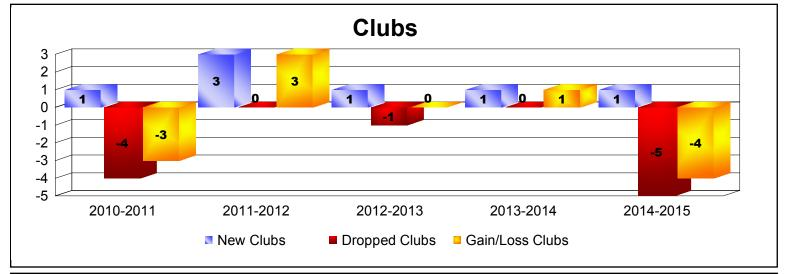
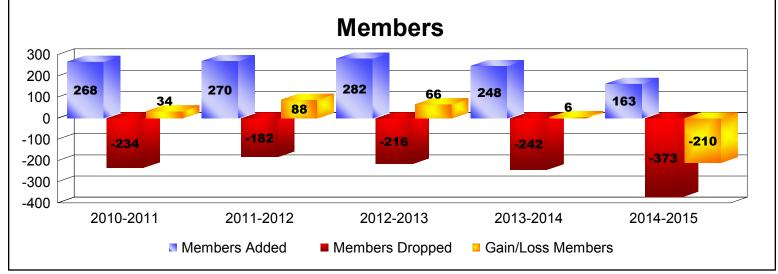
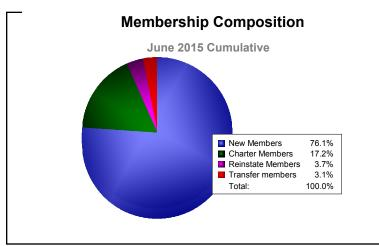
District LD 5

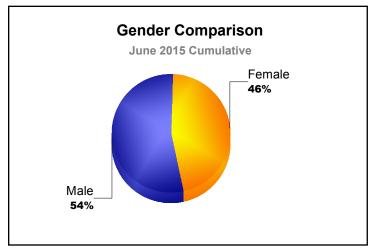
As of June 2015 Cumulative

Year	New Clubs	Dropped Clubs	Gain/ Loss Clubs	New Members	Charter Members	Reinstate Members	Transfer Members	Total Member Added	Total Members Dropped	Gain/ Loss Members
2010-2011	1	-4	-3	220	34	14	0	268	-234	34
2011-2012	3	0	3	142	120	6	2	270	-182	88
2012-2013	1	-1	0	227	39	12	4	282	-216	66
2013-2014	1	0	1	186	55	5	2	248	-242	6
2014-2015	1	-5	-4	124	28	6	5	163	-373	-210
Average	1	-2	-1	180	55	9	3	246	-249	-3









MBR0065 Page 1 of 1 7/23/2015 9:08:23AM